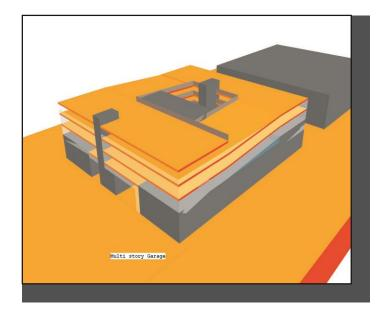
CHAM Case Study

CFD helps designers anticipate fire hazard.

PHOENICS is increasingly being used for the study of ventilation and fire hazard in garages and car parks. In this case the simulations were carried out by Van Hooft Adviesburo B.V. fire & life safety engineers, an engineering consulting company in the Netherlands.




Aerial View of car park model in PHOENICS Click on image to 'fly' through structure

The car park, situated in a suburb of Rotterdam, is multistorey and approximately square in shape: 52m x 46.5m. It has three parking levels below the ground and four above, in addition to the ground floor itself (which is not used for parking). The solid structure is built around an open central core. The figure has the ground on one side removed to show the structure more clearly. Ramps link the different underground floor levels, which are horizontal, and also provide access to the lowest level of overground parking. After that, one side of the car park provides the elevation to the next level. Exit from the upper levels is by means of a spiral exit ramp down to the ground level.

The size of the car park (more than 5000m2) means that a mechanical ventilation system is a legal requirement in the underground part of the building. This must enable visitors to leave the building in a safe way, undisturbed by smoke, and also allow fire suppression by the fire Four ventilation shafts are used, with one feeding air into the car park at each corner on each level; the total forced air flow is approximately14m3/s on each floor. The location of these air inlets can be seen on the figure (shown in colour). On the upper storeys the ventilation is natural; although there are walls around the parking levels, these are mainly open (35% blockage factor). The suburban environment was accounted for in the simulations, with an adjacent building being included and an appropriate wind profile being imposed at the edge of the simulation domain.

The aim of the simulations was to investigate the movement of air, heat and smoke in the case of a car fire in the underground part of the building - the lowest level was chosen for the fire location. The size of the fire was set at 8MW, roughly equivalent to two or three cars. The simulations were steady-state, designed to investigate the worst-case scenario and to show the path that would be taken by the hot gases and smoke from the fire. The combustion process was not included in the simulation, and radiation was also omitted (so the case corresponds to a real fire that has a higher heat release, by about 1020%)



Side view of car park model in PHOENICS

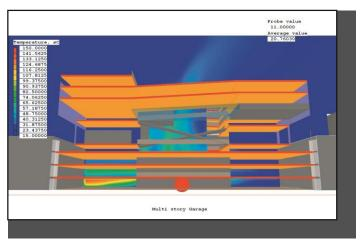
CHAM Case Study

CFD helps designers anticipate fire hazard.

The first figure on the right shows temperature contours on a plane through the central space of the car park (note that all temperatures above 120°C are shown in red and that some of the structures have been made semi-transparent for clarity). The hot gases eventually rise harmlessly out of the car park, away from any people, dispersed by the wind from the left of the picture. However, before that they spread to the level above the fire itself (location shown as a red object in the foreground), because the forced ventilation is not strong enough to drive them to the central space.

The second figure shows a 40°C temperature iso-

surface. It is clear that the fire has significantly affected one side of the level above it. An animated version of the image shows iso-surfaces of different temperatures, from 95°C down to 21°C (just above the external air temperature). This gives some idea of the way in which the fumes from the fire will spread through the car park: although the simulation is not transient, the higher temperatures suggest regions that will be affected more rapidly by the fire.



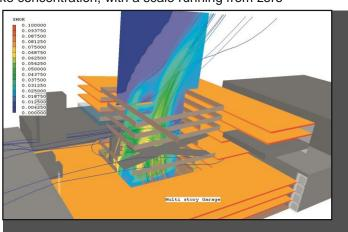


The third figure reinforces this view by showing

streamlines originating at the fire location (coloured by smoke concentration, with a scale running from zero to 10% of the smoke concentration in the fire).

The PHOENICS simulations enabled a good understanding of the conditions in the car park to be obtained. Once the case has been set up it is straightforward to investigate a number of different combinations of fire and external parameters. Simulations such as these can easily be used as the basis for an assessment of possible design modifications, aimed at satisfying evacuation and firefighting criteria.

> Email : <u>info@arcofluid.fr</u> Web : www.arcofluid.fr



Click on image to run animation.